Infinity (Spiral Pyramid)


Model & diagrams by EGORIGAMI (Elina Gor)

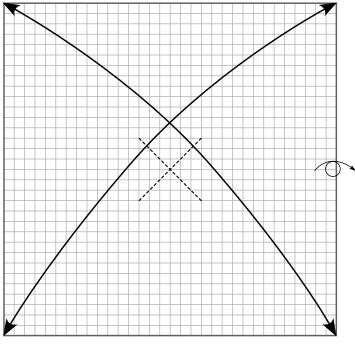






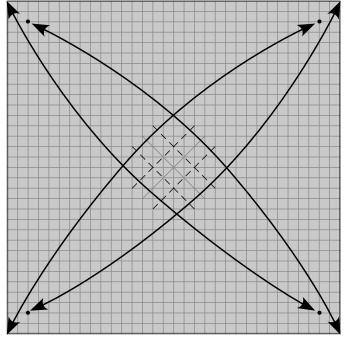
Recommended paper size (cm)	Final model's width (cm)
15x15	6
20x20	8



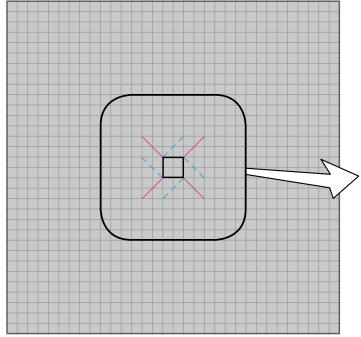


1 Fold 32 grid.

2 Make a crease only in the center. Turn over.

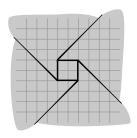


(3) Make a crease only in the center.

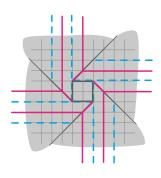


Magenta lines are mountain folds.

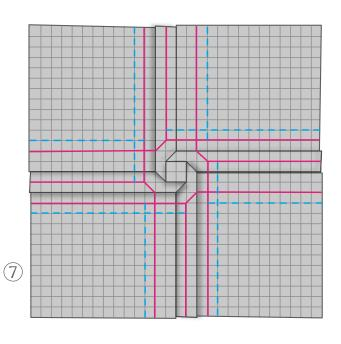
--- Cyan lines are valey folds



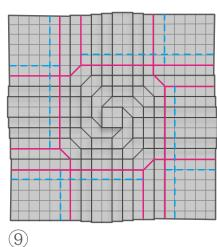
(5) Make a twist.
Don't flaten the paper.

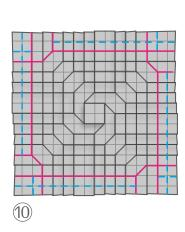



6 Fold as shown. Flaten the paper.




8



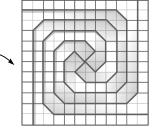




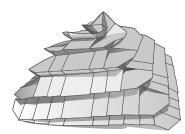
Push the center up to create the pyramid's top.



Finished model, view from above.



Finished model, view from below.



Finished model, side view.

Use $64\ \mathrm{or}\ 128\ \mathrm{grid}\ \mathrm{to}\ \mathrm{create}\ \mathrm{taller}\ \mathrm{pyramid}.$

32 grid pyramid has 5 levels.64 grid pyramid has 10 levels.128 grid pyramid has 20 levels.

